

PUMPS Product Overview, Technology and Application Areas



The heart of your process.

Company

NETZSCH Group

Since 1873 NETZSCH has been developing and manufacturing instruments and machines for research and industry. Today the group consists in three global business units and employs more than 2300 people.

Business Unit ANALYZING and TESTING

Business Unit GRINDING and DISPERSING

Business Unit PUMPS

NETZSCH Holding

The NETZSCH Holding builds the bridge between the owning family and the business units and is mainly involved in the group strategy and the financial management.



CONTENTS

NETZSCH Group

Business Unit PUMPS

Business Fields

Products and Components

Characteristics and Construction of the NEMO[®] Progressing

Product Programme Overview NEMO® Progressing Cavity Pu

Product Programme Overview NEMO[®] Immersible Pumps

NEMO[®] Geometries

NEMO[®] Joints

NETZSCH in the Oilfield

NETZSCH Dosing Technology

TORNADO[®] Rotary Lobe Pumps

M-Ovas[®] Macerator

NETZSCH Taskmaster[®] Twin Shaft Macerator

Accessories and Services

Technology fascinates.



	2
	4 - 5
	6
	7
g Cavity Pumps	8 - 9
Pumps	10 - 15
	16 - 17
	18 - 19
	20 - 21
	22 - 23
	24 - 27
	28 - 29
	30 - 31
	32 - 33
	34 - 35

Business Unit PUMPS

Development, Production and Sales



Central and South America NETZSCH do Brasil Ltda. Pomerode, Brasil



Europe, Middle East, Africa NETZSCH Mohnopumpen GmbH Waldkraiburg, Germany



Asia and Pacific NETZSCH Lanzhou Pumps Lanzhou, China



USA and Canada NETZSCH Incorporated Exton PA, USA

Who we are

4

For more than five decades we've been supplying worldwide NEMO® progressing cavity pumps, TORNADO[®] rotary lobe pumps, screw pumps, macerators/grinders, dosing systems and equipment for custom built and challenging solutions for your applications.

Our Goals

NETZSCH wants to expand its worldwide market and technology leadership for the benefit of our customers. Hereby we don't see ourselves only as a developer and manufacturer, but more as your partner from project planning through case management to complete service concepts.

We set Benchmarks

Our innovative and high quality products are globally much valued and accepted.

• Development and production sites

Locations

In the Region for the Region.

With more than 1300 employees at four development and production sites as well as 20 sales offices, a cooperation partner (in Japan) and another 200 NETZSCH representatives we are close to you wherever you are.

International sales and service offices

Our Quality

With the worldwide implementation of common standards in accordance with DIN EN ISO 9001 in development and research we guarantee the highest quality at each production site.





• Cooperation partner HEISHIN Ltd., Japan

Our Position

With a production of over 40000 pumps per year we underline our technology and market leadership.


The heart of your process.

Business Fields Products and Components

General

Permanently quickening development cycles together with constantly increasing process requirements call for ambitious and uncompromising solutions for all industries. Through our worldwide business field organisation with experienced and competent specialists we meet and exceed the requirements of our customers.

Business Field Environmental & Energy



Waste water treatment, agriculture, construction industry, mining and smelting works, renewable energies, electroplating, ship chandlers, waste water and drinking water purification and similar

For further information simply order brochure NMP • 307/02

Business Field

Oil & Gas

Upstream

Business Field Chemical, Pulp & Paper



Building material, biofuel, chemical and biochemical, paint and varnish, wood processing, ceramics and glass, leather/tanneries, paper and pulp/ cellulose, explosives, textile and similar

For further information simply order brochure NMP • 306/02

Business Field Dosing Technology



Cars, trains, planes and ship construction, electrical, renewable energies, pharmacy, food, bonding and sealing and similar

For further information simply

order brochure NMP • 330/02

Downstream

oil transfer, petrochemicals, refineries re-injection and similar

For further information simply order brochure NMP • 309/02

On and offshore oil production

NEMO[®] Progressing Cavity Pumps

Standard pumps Hopper pumps Hygienic and Aseptic pumps Immersible pumps Downhole pumps Multi phase pumps High-pressure pumps (injection pumps) Custom-built pumps

TORNADO[®] Rotary Lobe Pumps

Standard pumps Hygienic pumps Mobile pumps Custom-built pumps

NETZSCH Dosing Systems and Barrel Emptying Pumps

> Dosing systems Automatic Dosing systems with linear or six axis robot Dispenser and hand dispenser Dosing components and controls Barrel emptying pumps

NETZSCH Macerators

Cutting plate macerator Twin shaft macerator

NETZSCH Accessories

Protection devices Pressure relief valves Controls Trailers Tools

Food & Pharmaceutical

Business Field



Bakery products, breweries, fish and meat processing, beverages, dairies, fruit processing, pharmaceutical and cosmetic products, wine, sugar and starch and similar

For further information simply order brochure NMP • 308/02



The heart of your process.

Characteristics and Typical Components of the NEMO[®] Progressing Cavity Pumps

Universal Installation

NEMO[®] progressing cavity pumps are utilized in various industries to convey many types of fluids in a continuous, low pulsating manner, while maintaining an accurate flow.

Wide Range of Applications

The pumps are specifically designed for products with the following characteristics:

- High solids content (maximum particle size up to 6"/150 mm) and free of solids
- Low to high viscosity (1 mPas - 3 million mPas)
- Thixotropic and dilatant
- Shear-sensitive
- Abrasive
- Lubricating and non-lubricating
- Aggressive (pH 0 14)
- Adhesive

Accessories

Toxic

Large Range of Capacities and Pressures

- Capacities from a few mililitres up to 500 m³/h (2200 gpm)
- Number of stages ranging from 1 up to 8 for pressures from 6 (90 psi) up to 48 bar (680 psi) as standard, up to 240 bar (3,400 psi) as high pressure

Various Conveying Elements

Four different rotor/stator geometries are available allowing optimisation of the pump characteristics for specific applications.

Extensive Range of Materials of Construction

Wetted parts are available in numerous materials. Standard housings are made of cast iron and stainless steel. Parts are available in mild steel, stainless steel and tool steel. Other materials are available upon request. Elastomers like highly abrasion resistant natural rubber, oil-, acid- and alkali-proof elastomers, Aflas and Viton are available. When elastomers cannot be used due to high temperatures or compatibility reasons, NETZSCH offers a variety of solid materials

A Wide Variety of Shaft Sealing Options

Shaft seals range from single-acting mechanical seals, with and without quench, to double-acting mechanical seals in back-to-back or tandem arrangement as well as cartridge seals as per customer specification. For certain applications there are gland packings, lip seals and specially designed seals. In the case of toxic fluids we offer a pump with a magnetic coupling which is 100 % leakproof.

Additional Features

High suction capability up to

- 9 mwc (30 ftwc)Reversible direction of rotation and
- thus flow Installation in any position
- Smooth and quiet operation
- Temperatures of -20 up to
- + 200 °C (-5 up to +570 °F)

rotor

and 21.

4 Shaft Seal

1 Rotor

In wear and corrosion resistant design, including the wear-free ceramic rotor, NEMO CERATEC[®].

2.1 Stator with

Conventional Technology Vulcanised into a tube, with integrated seals on both ends in a variety of NEMOLAST[®] elastomers, plastics or metals. Stator inlet with chamber to facilitate the entry of the fluid into the conveying chamber.

2.2 Stator with

iFD Technology The stator consists of a disposable elastomer part and an aluminium outer sleeve in which the NEMOLAST[®] elastomer is housed. The advantages of this new technology are the reduced starting torque, the higher degree of efficiency, longer lifetime, simple and quick change as well as the easy disposal.


For further information of the iFD-Stator[®] simply order brochure NMP • 344/02.

Conveying Elements

Four different rotor/stator geometries are available for optimised performance. For further details see pages 18 and 19.

A wide variety of protection and monitoring accessories are available for these pumps (see pages 34 and 35). For further information simply order brochure NMP • 343/02.





NETZSCH iFD-Stator®

<u>3</u> Drive Chain Plug in shaft with coupling rod and two universal joints for power transmission from the drive to the

For further details please see pages 20

Standard design with single-acting, wear resistant, bidirectional

- mechanical seal; on request different
- types of single/double-acting
- mechanical seals by various
- manufacturers, cartridge and other special seals as well as gland packing.
- For toxic fluids, magnetic, leakage-
- free couplings are available.

5 Suction and Pressure Housing


Designed to optimise through flow with flanges or threads according to DIN and other international standards. Materials in cast iron, chromium nickel molybdenium steel, rubber-coated or Halar[®] cast iron as well as special materials according to specifications.

Halar[®] is a registered trademark of Solvay Solexis

<u>6</u> Block Construction Design

A drive flanged directly to the housing reduces length, weight and gives a constant shaft height, independent of construction and size of the drive. It is both maintenanceand service-friendly as well as economical.

NEMO[®] Progressing Cavity Pumps Applications, Performance and Product Programme





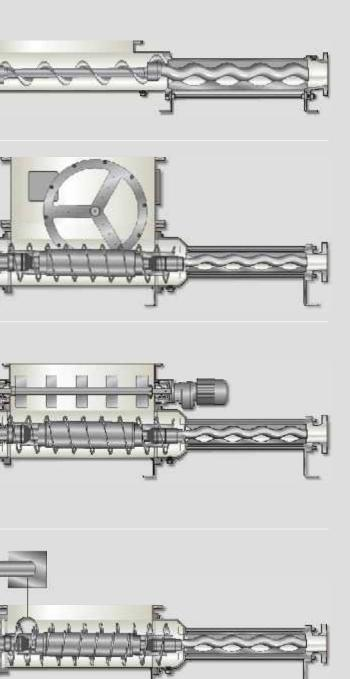
For further information of the NEMO[®] M.Champ[®] simply order brochure NMP • 311/02 For further information of the NEMO[®] C.Pro[®] simply order brochure NMP • 313/02

NEMO[®] Progressing Cavity Pumps Applications, Performance and Product Programme

Performance	Range of Applications	Description	NEMO [®] BO / BS
Capacities up to 200 m³/h (880 gpm) Pressures up to 12 bar (170 psi)	Industrial applications in environ- mental, food and chemical industries for highly viscous and non free- flowing fluids with or without solids.	Housing with removable rectangular/ square hopper and coupling rod with feeding screw with or without force feed chamber for easier entry of the fluid into the rotor and stator.	in block construction design with directly flanged drive or as NEMO [®] SO / SS with bearing housing and drive shaft
Performance	Range of Applications	Description	NEMO [®] BF optional with aBP-Module [™]
Capacities up to 200 m³/h (880 gpm) Pressures up to 48 bar (680 psi) NEMO® BF / SF with aBP-Module™ available from size NM045 up to NM090	Industrial applications in environ- mental and chemical industries for highly viscous, compact and crumbly media that does not have a tendency to bridge. For media which tend to build bridges the pump is available with aBP-Module [™] .	Housing with removable, enlarged rectangular hopper and tapered force feed chamber as well as coupling rod with patented, positioned feeding screw for optimal transfer of the medium to the rotor and stator.	or as NEMO [®] SF optional with aBP-Module [™] with bearing housing and drive shaft
Performance	Range of Applications	Description	NEMO [®] BP in block construction
Capacities up to 200 m³/h (880 gpm) Pressures up to 48 bar (680 psi) NEMO [®] BP / SP available from size NM090	Industrial applications in environ- mental and chemical industries for compact and crumbly media that may have a tendency to bridge.	Housing with integrated bridge breaker, mixing additions, enlarged rectangular hopper and tapered force feed chamber as well as coupling rod with patented, positioned feeding screw for optimal transfer of the medium to the rotor and stator.	design with directly flanged drive or as NEMO [®] SP with bearing housing and drive shaft
Performance	Range of Applications	Description	NEMO [®] B.Max [™] in block construction
Capacities up to 70 m³/h (308 gpm) Pressures up to 48 bar (680 psi)	Industrial applications in the biogas technology in environmental indus- tries for highly viscous and non free- flowing fluids with or without solids.	Housing withlarge, rectangular/ square hopper and and tapered force feed chamber, as well as coupling rod with patented, positioned feeding screw for optimal transfer of the medium to the rotor and stator. The ideally placed flushing stud at the hopper housing sees to the best (possible) blending of the substrates.	design with directly flanged drive or as NEMO [®] B.Max [™] with bearing housing and drive shaft
Technical Information			

Adjustment of hopper dimensions to specific applications is possible.

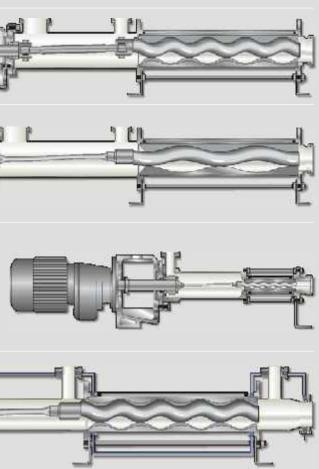




NEMO[®] Progressing Cavity Pumps Applications, Performance and Product Programme

General		Range of Applications	
The pumps are designed and manufactured according to EHEDG and QHD-standards; they are suitable for CIP and SIP and are constructed in accordance with the US 3-A Sanitary Standards. Three rotor/stator	geometries for optimal performance (except for NEMO [®] Hygienic Mini Plus).	For hygienic applications and optimal cleaning in food, pharmaceutical, cosmetics and chemical/biochemical industries for non-viscous up to highly viscous fluids with or without solids.	
Performance	Description		NEMO [®] BH Hygienic Pump
Capacities up to 140 m³/h (620 gpm) Pressures up to 24 bar (340 psi)	Compact design with directly flanged drive resulting in low initial invest-	ment, and economical operation and maintenance.	
Performance	Description		NEMO [®] SH Hygienic Plus Pump
Capacities up to 140 m³/h (620 gpm) Pressures up to 24 bar (340 psi)	The crevice, wear and maintenance- free flexible rod allows the conveyance of highly sensitive and abrasive products.	Design with bearing housing and drive shaft allows for the use of all types of drives.	
Performance	Description		NEMO [®] MINI BH Mini Hygienic Plus Pump
Capacities of 0.1 up to 500l/h (0.025 up to 130gph) Pressures up to 36 bar (510 psi)	The smooth crevice-free flexible rod requires no maintenance and is not subject to wear, thus enabling the conveyance of highly sensitive and abrasive products. Compact design	with directly flanged drive resulting in low initial investment, and economi- cal operation and maintenance. High dosing accuracy (deviation < 1 %).	
Performance	Description		NEMO [®] SA Aseptic Pump
Capacities up to 140 m³/h (620 gpm) Pressures up to 24 bar (340 psi)	The smooth crevice-free flexible rod requires no maintenance and is not subject to wear, thus enabling the conveyance of highly sensitive and abrasive products. The pump housing has a reduced diameter as well as a product entry moved towards the shaft seal (discharge in vertical position). This creates an absolutely crevice-free pump body generating an optimised flow of the product through the pump. For complete self-empty- ing, flushing ports are arranged tangentially and pressure	ports are arranged eccentrically. To avoid contamination from the atmosphere, all seals are equipped with connections for flushing with sterile fluids, vapour or condensate and fitted with optional tubing. For changing product temperatures a standard stator with reduced wall thickness and a stator protector for dry running and overheating protection is available. Design with bearing housing and drive shaft allows for the use of all types of drives.	





NEMO[®] Immersible Pumps Applications, Performance and Product Programme

General

NEMO[®] semi-submersible pumps are used for emptying barrels, containers, tanks, clarifiers, pits, etc. They are also used where space is limited and when cavitation may be a danger or where low NPSH is available. Furthermore the pumps are suitable for emptying barrels containing materials harmful to water and the environment where emptying through a connection at the bottom of the barrel is not permitted.

Performance

Capacities up to 140m³/h (620gpm) Pressures up to 24bar (340psi).

Depending on the application a number of designs/immersion variations are available. The immersion depth is adjusted as required by the application.

Description

Compact design with directly flanged drive. Four rotor/stator geometries for optimal performance. Immersion depth up to 10 m. The length of the immersed tube can be modified by using an extended pump housing or an additional suction pipe or a combination of both.

NEMO[®] Immersible Pump BT with Suspension Bracket

This pump is used for emptying open barrels and containers. It is equipped with a suspension bow for crane suspension. Immersion depth up to 3 m.

NEMO[®] Immersible Pump BT with integral Mounting Plate and Discharge Connection

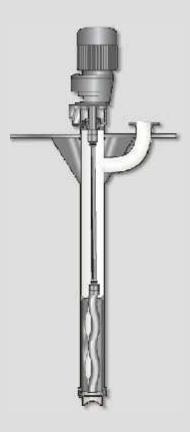
This pump is used in closed pits, tanks and containers where there is the possibility to vertically flange mount the pump to the tank lid. Depending on pump size, speed and immersion depth up to 10 m, an additional support guide is available to secure the pump to the bottom or to the wall near the bottom. Removal of the pump from a full tank is possible because the guide units are self-centering and secure the pump suction without fixings. The pump with discharge connection below the mounting position the discharge connection of the pump is below the tank lid. The product is either piped to the outside vertically through the lid via a 90° elbow or horizontally through the tank wall. This minimises the dead space in the pump housing thus reducing the overall height of the pump above the tank lid. This version is normally used where there is only limited space available. NEMO[®] Immersible Pump BT with suspension bracket

NEMO[®] Immersible Pump BT with integral mounting plate and discharge connection above the mounting plate





NEMO[®] Immersible Pump BT with integral mounting plate and discharge connection below the mounting plate



Operational Characteristics and Conveying Principle of NEMO[®] Pumps in Different Geometries

Modular Design

NEMO[®] Pumps belong to the group of rotary positive displacement pumps. The conveying elements consist of the rotor which rotates within the fixed stator. As all four pump geometries

have the same outer dimensions, we have a modular design where - apart from rotor and stator - all other components are identical. When a change in flow rate or pressure is

required, installed NEMO[®] Pumps can be adapted to the new operating conditions by simply changing rotor and stator.

S/L-Geometry

D/P-Geometry

The single helical screw/rotor has a circular cross section, an extremely long pitch and large thread depth which oscillates when the rotor is turned within the fixed stator. The cross section of the stator is the same profile as that of the rotor, however, the stator is a 180° internal twin start thread. As a result of the 1/2 ratio lobe geometry cavities are formed between the rotor and stator when the two are put together. By the turning movement of the rotor the progressing cavities between rotor and stator transport the fluid in a

smooth and continuous manner from the suction to the discharge side of the stator. The flow rate is determined by the pitch of the rotor/ stator, diameter and eccentricity as well as the speed of the pump. The pressure capability depends on the number of stages and the differential pressure per stage up to 6bar (85psi). The 2-stage NEMO® Pump in S-geometry can reach a differential pressure up to 12 bar (170 psi) with a flow rate of 100%. A single-stage NEMO[®] Pump in L-geometry, has the same outer

dimensions as the 2-stage pump in S-geometry, the same diameter and eccentricity but a pitch double that of the S-geometry rotor/stator. Therefore, the pump produces a flow rate of 200% when compared to the S-geometry at a differential pressure of up to 6bar (85psi).

S-Geometry

Very smooth conveyance

- Compact dimensions despite high number of stages
- Large cross sections of rotor inlet Low flow velocity/NPSH
- Conveyance of compacted products possible
- Conveyance of large solid particles

L-Geometry

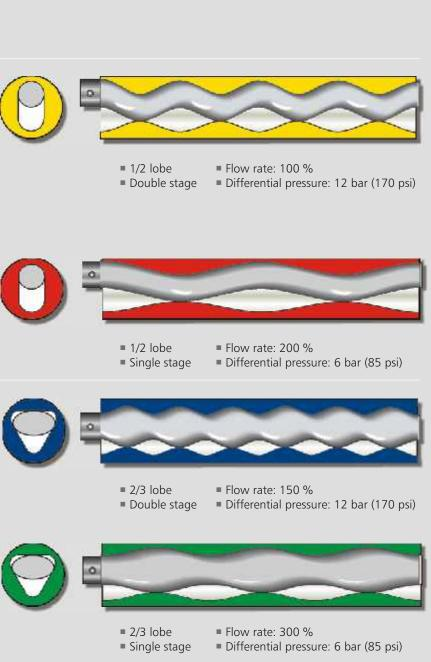
- Greater volumetric efficiency/long service life due to long seal lines between rotor and stator
- Compact dimensions together with high flow rates

D-Geometry

- Extremely compact dimensions despite high pressures and flow rates capabilities
- Almost pulsation free conveyance
- High dosing accuracy

P-Geometry

- Compact dimensions in conjunction with very high flow rates
- Almost pulsation free conveyance
- High dosing accuracy
- Good volumetric efficiency/long service life due to long seal line between rotor and stator




The twin start helical rotor has an

elliptical cross section, a long pitch and large thread depth. It rotates within a circular eccentric motion within the fixed stator, the form of which is the same geometry as the rotor, however, the stator is a triple start internal thread with 120° interval starts. As a result of the 2/3 ratio lobe geometry cavities are formed between the rotor and stator when the two are put together. By the turning movement of the rotor, the progressing cavities between rotor and stator transport the fluid in a smooth and continuous manner from the suction to the discharge side of the stator. The flow rate is

determined by the pitch of rotor/stator, elliptic diameter and eccentricity as well as the speed of the pump. The pressure capability depends on the number of stages with the differential pressure being up to 6bar (85psi) per stage. In D/Pgeometry the cavities are approximately 75% of the size of the S/Lgeometry however they open twice per revolution compared to once per revolution in 1/2 stage geometries. Therefore D/P-geometry rotors/stators have a 50% increase in the flow per revolution compared to S/L-geometry. The 2-stage NEMO[®] Pump in D-geometry can reach differential pressures of up to 12 bar (170 psi)

at a flow rate of 150% over that of the S-geometry. A single-stage NEMO[®] Pump in P-geometry, has the same outer dimensions as the 2stage pump in D-geometry, the same ellipse and eccentricity but a pitch double that of the D-geometry rotor/ stator. Therefore the pump produces a flow rate of 300% over that of the S-geometry at a differential pressure of up to 6bar (85psi).

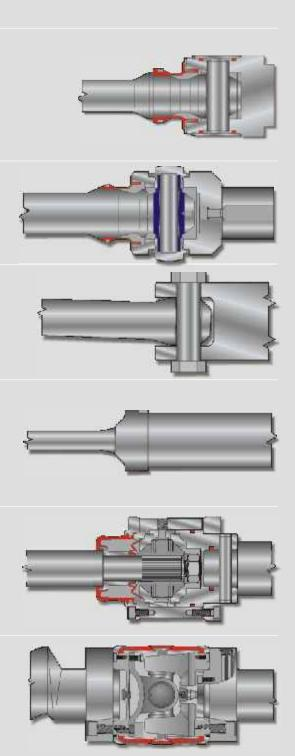




Type of Joints The Proper NEMO[®] Joint for every Application

General The correct joint design in a NEMO [®]	Pump has a decisive influence on the operational reliability and life cycle cost. The optimal joint for the respec- tive pump series is selected depend-	ing upon application, operational conditions as pump series is selected depending upon application, opera- tional conditions as well as the flow	
The confect joint design in a Nelwo	tive pump series is selected depend-	rates.	
B Universal Pin Joint	a long service life, the joint is oil filled and sealed by the NEMO [®] SM [®] seal.	that enables simple dismantling for maintenance.	B Universal Pin Joint with SM [®] Seal
The NEMO [®] universal pin joint is the standard joint for NEMO [®] industrial pumps because of its simple design and outstanding reliability. To achieve	The joint can also be used without seal in case of extremely high temper- atures and products where elasto- mers are not suitable. The joint con- sists of a minimum number of parts		
V Pin Joint	those of the B pin joint. For longer service life in difficult applications	head. The V pin joints with hardened bushes are easy to remove for main-	V Pin Joint with hardened bushings
The operational characteristics of the NEMO [®] V pin joint are similar to	they are strengthened by hardened bushings fitted into boreholes in the coupling rod and the rotor/drive shaft	tenance purposes. Standard on the 125 pump size.	and with SM [®] Seal
H Hygienic Pin Joint	designed specifically for use in hygienic pumps. It is crevice and	made in accordance with US 3-A Sanitary Standards.	H Hygienic Pin Joint
The open, patented pin joint was	dead space free, polished and, therefore, easy to clean. The joint is		
F NEMO [®] Flextec Flexible Rod	lubrication nor seals are required. Therefore, the flexible rod is suitable	conditions. It is designed in accor- dance with the US 3-A Sanitary	F NEMO [®] Flextec Flexible Rod
The flexible rod is wear- and main- tenancefree because there are no components moving against each other as in other joint types. Neither	for high pressures and temperatures. The flexible rod is also free from crevices and dead spaces which allows it to be used for pumping highly sensitive products in aseptic	Standards.	
K Joint	loads. It is kinematically designed so that the torque and axial loads are	product. Filling the space between the two seals with oil allows the use	K Joint patented
The patented K joint was designed for extremely arduous industrial applications involving constant pump running, frequent stop/starts or shock	borne by separate elements within the joint. The joint is oil filled and hermetically sealed by two seals which are resistant (compatible) against the lubricant and the pumped	of the joints at pressures up to 12 bar (170 psi).	
Z Double Seal Pivot Joint	their highest (in bearing housing size NM 125SY and above) the pumps are fitted as standard with a cartridge	against the lubricant and the pumped product. It is suitable for continuous operation.	Z Double Seal Pivot Joint
For the largest flows and pressures possible with NEMO [®] pumps where the torques and axial loads are at	type precision pivot joint. The joint is oil filled, hermetically sealed by two seals which are resistant (compatible)	operation.	





NETZSCH in the Oilfield General Features of NETZSCH Oilfield Pumps and Systems

General Upstream Downstream NETZSCH offers the complete eccentric Transfer Pumps and Submersible screw pump program for up and Multi Phase Pumps Downhole Pumps downstream production complete with the necessary equipment such as NETZSCH Transfer and Multi-Phase pump, drive head and motor, control Above all, this system is suitable for deep installation including doglegged cabinets, rods and other accessories. Pumps have proved to have a long and horizontal bore holes. A remarkservice life even in the case of fluids The range of pumps includes downhole pumps, submersible downhole pumps, able feature of this conveying system with high solids and gas contents. transfer pumps, multi-phase pumps is that no rods are required and, thus, Consequently, operational and mainand injection pumps. These pump wear on the tubing is dramatically tenance costs are low as well as is reduced. the initial investment cost. systems are used for a continuous, pressure stable, non-emulsifying, NETZSCH Water re-injection pump almost pulsation-free conveyance of Large Range of Capacities Injection waste water and crude oil. and Pressures Pumps Wide Scope Capacities from 6 bpd up to NETZSCH high-pressure pumps are of Applications 2,200 bpd rated for pressures up to 240bar Pressures up to 240 bar (3,400 psi) (3,400 psi) for universal applications. The pumps are mainly used for fluids Installation depth up to 2,200 m They are also suitable for water rewith the following properties: (7,700 ft) injection. The system is insensitive to High solid content (up to 30 %) high solid content in the fluid and sand) and also free of solids has a low energy consumption due Low to high viscosities

- Abrasive
- High content of gas
- High content of water
- High fluid and environmetal temperature

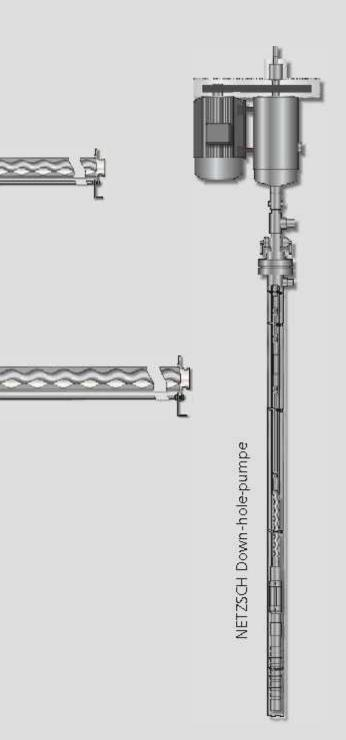
to its high efficiency.

Large Range of Capacities and Pressures

- Capacities from a few bpd up to
- 75,500 bpd
- Pressures up to 200 bar (2,830 psi)

22





NETZSCH Transfer- and Multi-phase pump

NETZSCH Dosing Technology NEMO[®] Dosing Components

General

Due to continuous development and consistent implementation of process expertise, NETZSCH belongs to the trend-setting problem solvers for the most difficult applications, from simple dosing to automatic application. Our products integrate seamlessly into your process regardless of whether it is six axis or linear. We offer customised solutions for your requirements.

Product Programme of Dosing Technology

The product programme of dosing technology contains:

NEMO[®] Dispenser and Hand Dispenser

Capacities from ca. 0.05 ml up to 10 ml per revolution.

NEMO® Barrel Emptying Units

Standard units for the emptying of barrels from 1 l to 200 l. Special barrel emptying units, up to 1000 l on request. Capacities from ca. 2 l/h up to ca. 4.8 m³/h. Clean emptying, better than 99 % emptying without liner.

Advantages

NEMO®

operation.

NEMO®

production.

Buffer Vessel

- Low shear pumping and dosing of high viscosity, highly abrasive and filled products.
- Product remaining in barrel after emptying < 1-2 % of the total volume
- No pressure or flow hiatus in the system
- Valve less dosing system ideal for filled products

Cartridge Emptying Units

For the emptying of all popular car-

Buffer Volume ca. 1.0 l; delivers a

of dosing accuracy. Also enables

dispenser to ensure the highest levels

barrel changes without interrupting

constant feed pressure for the

tridge sizes by means of a pneumatic

cylinder, whereby no compressed air is introduced into the product during

- Speed proportional dosing
- Volumetric dosing accuracy >99 %
- Repeatable accuracy > 99 %
- Dosing accuracy is independent of the viscosity
- Simple integration with robots
- Continuous, gentle, and pulsation free
- With suck-back, no dripping or stringing by dosing
- Low life cycle costs
- Low system working pressures
- Complete heating possible
- Servo drives available for high loads

NEMO®

Mixing Components

Static mixers for 2 component applications.

NEMO[®]

Control Systems

From simple start/stop control up to complex control for 2 component dosing; designed for each individual application.

NEMO®

Automatic Dosing Units

Tailor made solutions for applications ranging from simple dosing to fully automated solutions.

Construction of an Automatic Dosing Unit with Linear Robot

1 Dispenser

2 Barrel Emptying Unit

3 Electrical Control

4 Touch Screen

5 Linear Robot

6 Enclosure

Construction of an Automatic Dosing Unit with Six Axis Robot

1 Dispenser

2 Electrical Control Automation

3 Six Axis Robot

4 Rotary Table

5 Enclosure







General Characteristics of NEMO[®] Barrel Emptying Pumps

General

NEMO[®] barrel emptying pumps draw themselves towards the bottom of the barrel and empty barrels and containers in chemical, pharmaceutical and food industries with the absolute minimum of product wastage. The heart of the barrel emptying system is a NEMO[®] progressing cavity pump. When the NEMO[®] pump is started a vacuum is created bellow the follower plate, which at the same time creates a light pressure on the media to guarantee a consistent suction into the pump.

Wide Range of Applications

NEMO[®] barrel emptying pumps are predominantly used for media with the following properties:

- Low to very high viscosity Dilatant, thixotropic or having a viscous structure
- Highly filled products
- Shear- and pressure sensitive
- Highly abrasive
- Lubricative and non lubricative
- Adhesive and gel like
- Heated and unheated

Advantages

 Capacities from approximately 2 l/h to 4.8 m³/h

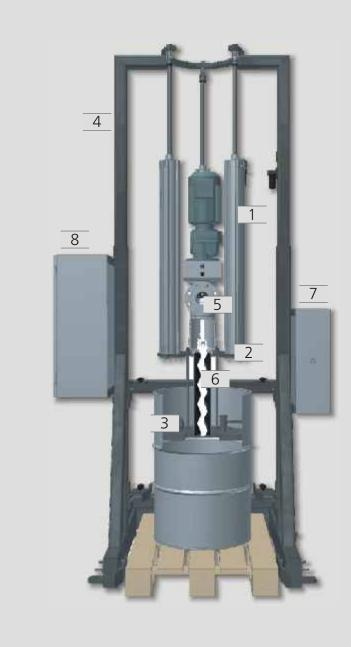
Large Range of Capacities

Barrel Sizes

- Barrels between 1 | to 200 | as standard
- Special barrels up to 1000 l

- Nearly shear free conveyance and dosing of highly viscous, abrasive and filled products
- Continuous or intermittent discharge
- Complete discharge, residues < 1 - 2 %No pressure or flow hiatus
- Smooth dosing with hardly any pulsation
- Low pressure on the follower plate in the barrel
- Discharge of conical barrels
- Low pressure conditions in the system
- Continuously adjustable discharge capacity through the speed of the drive
- Dosing directly from the barrel

Construction of a NEMO[®] Barrel Emptying Unit BET 200



Pneumatic cylinders	4 Frame
Adapter for pump	5 NEMO® P

3 Follower plate

6 Rotor / Stator



7	Pneumatic	control

Pump

8 Electrical control

Features and Construction of the TORNADO[®] Industrial Rotary Lobe Pump

Universal Use

TORNADO[®] industrial rotary lobe pumps are used in the environmental and chemical industries for the continuous, smooth and almost pulsation-free conveyance of almost all fluids, as well as dosing them in proportion to speed. They are highly efficient and only require limited installation space.

Wide Spectrum of Applications

This pump is normally used for products having the following properties:

- With or without solids (max. size of solids up to 70 mm / 3'')
- Low to high viscosity
- (1 mPas 1 million mPas) Thixotropic and dilatant
- Shear sensitive
- Abrasive
- Non-smearing and smearing

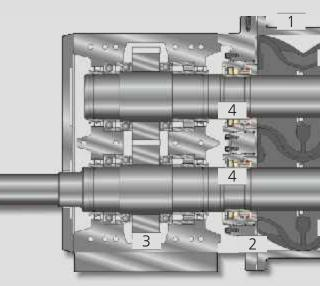
Large Range of Capacities and Pressures

- Capacities up to 1000 m³/h (8.8 up to 4,428 gpm)
- Pressures up to 6 bar (85 psi)

Alternative Rotating Elements

For specific applications three different types of rotary lobes are available.

- Additional Features
- High suction capability of up to 8 mwc (26 ftwc)
- Intermittent dry run capabilities
- Reversible direction of rotation and flow
- Vertical or horizontal installation
- Vibration free and quiet running
- Low life cycle cost and service friendliness



1 Housing

Modular design with an adjustable housing for long service life

2 Protection Wear Plates Highly abrasive resistant and replaceable protection plates located on both sides of the lobes.

3 Timing Gear

Patented timing gear design with open space between pump seals and gear housing prevents cross contamination of gear case and bearings.


4 Shaft Seal

Easy to service shaft seals with single acting and wear resistant mechanical seals independent of the direction of rotation. Installation of any DIN/ISO Standard mechanical seal is possible.

5 Housing Cover Plate Rotary lobe, pump and gear seals can easily be serviced or exchanged after removal of the cover plate without having to remove pump housing or gears.







6 Rotary Lobe

For different applications two to four bladed, straight or bevelled, rotary lobes in various elastomer qualities are available.

Features and Construction of the NETZSCH M-Ovas[®]

Universal Use

The NETZSCH M-Ovas[®] is particularly useful in all industries, where particles in the medium endanger process reliability. All solids in the medium are reliably macerated to prevent pipework and downstream equipment from blocking.

Wide Range of Applications

The NETZSCH M-Ovas[®] is particularly suitable for the use in the following industries:

- Sewage and waste water treatment
- Biogas plants
- Abattoirs
- Organic biological waste recycling plants
- Rendering plants
- Paper and Pulp production
- Agriculture
- Sugar factories
- Leather production
- Spas and health resorts

High Delivery Capacities

- Flow capacities up to 300 m³/h of waste water and sludge with up to 7 % dry solids content
- Two sizes of model available depending on the flowrate
- Integrated stone trap with separate clean-out and drain ports

Compact design for high flow rates

Easy and fast disassembly of

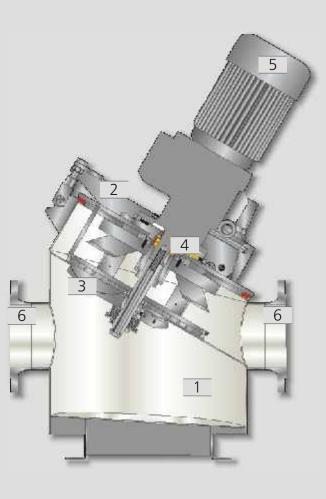
Low energy demand at high

cutting plate and blade units

Advantages

flow rates

- Easy access allows simple disposal of the sediment
- Self-adjusting blades reduce maintenance and ensure optimal cutting performance
- Sealing by means of a mechanical seal with oil quench



1 Housing

A hydrodynamic design with integrated stone trap for solids, with a clean-out port. The sediment can easily be removed by opening the cover plate. The housing is galvanised to ensure corrosion resistance. Available in stainless steel (optional).

2 Housing Cover

Cutting unit integrated into housing cover. A gas strut is fitted to the cover to assist opening. This allows for easy cleaning of solids in the stone trap.

3 Cutting unit Cutting plate of wear resistant, hardened steel. Optimum cutting performance through a cutting unit with self-adjusting blade mechanism. Blades made from wear resistant hardened steel. The flywheel effect of the cutter head reduces the installed power. Easy exchange of cutting plate and cutting blades without the necessity to disassemble the pipework.

4 Shaft Seal Hard metal faced mechanical seal with oil guench to prevent product leakage.



5 Drive

The standard drive unit has reinforced bearings.

6 In-line Version

Product inlet and outlet are positioned on the same level. The NETZSCH M-Ovas[®] can be directly connected to a horizontal pipeline or to a NEMO[®] Pump inlet where flange is set at 90°.

NETZSCH Macerating Systems Construction of the NETZSCH Twin Shaft Macerator

Universal Use

NETZSCH macerating systems are designed for the most arduous of industrial applications to prevent pipe blockage and damage to downstream equipment by reliably reducing the size of solid matter in pumped media.

For applications with particularly chunky and sturdy solids in the waste water flow the NETZSCH Taskmaster® is needed.

Wide Range of Applications

The NETZSCH Taskmaster[®] is particularly suitable for the use in the following industries:

- Waste water treatment
- Agriculture
- Slaughterhouses and recycling plants
- Canning/tinning factories
- Industrial kitchens
- Sugar factories

High Delivery Capacities

Capacities from 1 m³/h to 270 m³/h with a solids content rate of up to 10 %.

Advantages

- Optimized cost performance ratio
- Low running costs through highest efficiency Cartridge design cutter assemblies
- allow simple and quick maintenance providing high operational safety.
- Through the different, very low number of revolutions of the shafts the NETZSCH twin shaft macerator offers the option of self cleaning.
- The robust design of the NETZSCH Taskmaster[®] ensures a high performance coupled with trouble free operation.
- Whether aluminium tins, ladies sanitary products, glass, golf balls, wood, plastic, bones, sugar beet or rags need to be reduced we offer the technology to meet your requirements.

1 Housing

A robust hydrodynamic inline housing which can be directly connected into a pipeline. Also available as channel unit.

2 Cutting unit

High quality blades made of special steel reliably macerate the solids in the medium. The cartridge units comprise of six cutters and six spacing rings. To reach the required particle size, a selection of different blades is available.

Internet I

6

2

3 Shaft Seal The shaft is sealed with a cartridge type mechanical seal.

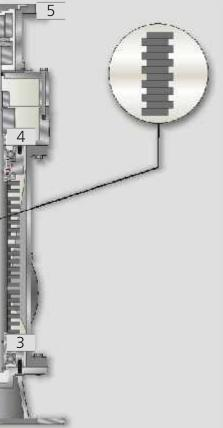
4 Bearing Robust bearings on both ends of the

shafts ensure smooth running and prevent the shafts from spreading when especially hard solids are encountered.

5 Lantern Via an elastic coupling with flange

every IEC motor or drive can be accommodated.





6 In-line Version Product inlet and outlet are positioned on the same level. The NETZSCH twin shaft macerator can be directly connected into a horizontal pipeline or to a pump inlet of a NEMO[®] pump or a NETZSCH TORNADO[®] industrial rotary lobe pump, where flange is set at 90°.

Taskmaster® manufactured by Franklin Miller

NETZSCH Accessories from A - Z **NETZSCH Service**

Seal Support Systems

To ensure the problem free operation of a shaft seal system it is often necessary to install a guench, flushing or pressurised barrier system so that the seal operates in ideal conditions.

- Pressurised Flushing for Double Mechanical Seal Systems
- Quench Pot
- Seal Support Systems and Buffer Fluid Systems for Mechanical Seals

NEMO[®] Dosing Components

- 2C-mixing head
- Buffer storage
- Cartridge discharge
- Customer specific nozzle aeometries
- Fittings
- heated and unheated hoses for all applications
- Nozzles and dosing needles, coated and uncoated

NETZSCH Controls

- Dosing Systems
- Filter Press Feed systems
- Frequency Inverters
- Motor Protection Devices
- Pressure Transducers

Process monitoring

NETZSCH Dry Running and Over-/ Underpressure Protection devices avoid thermal destruction of stators and protect the pump and accessory equipment from unsuitable pressures. These devices continuously measure the stator temperature, as well as suction/discharge pressures, therefore increasing the operating reliability of the pump and minimising downtime.

Diaphragm Pressure Gauge G3/4 Inch connection

- Diaphragm Pressure Gauge with DN50/PN40 flanged connection
- Dry Running protection for
- NEMOLAST[®] Stators Flow sensing unit for solid stators
- Multi Function Pressure Instrument
- Pressure Control Device DTSL 3
 - Speed monitoring device
- Special Tools
 - Stator Removal Tool
 - Stone Trap for heavy Solids

NETZSCH Optional Equip-

ment, Fittings/Hoses and

Adjustable Feet and Foundation

Adjustable Stator with Adjusting

Automatic Shut-off Devices, Valves,

Bypass Tubing with Control Switch

Connecting, T and Welding Neck

Coupling Rod with mixing/agitator

Custom-engineered Hoppers

Hoses and Hose Connections

Mobile and Trailer mounted Units

Tools

Bolts

Device

non return Valves

Chain Wrench

Flanges

Blade

Chemical Anchors

Gear Joint filling Unit

Pressure reliefe Valve

Ring Dosing Nozzle

Heating Jacket

or Pressure Relieve Valve

Vibration Dampener

Protection Units and **Trolley Assemblies**

- Covers for drive motors
- Fixed wheels
- Machine feet elastic, star
- Pulling handle in stainless steel
- Steerable Wheels
- Trolley Assemblies
- Wheel mounting plates

NETZSCH Seminars for Users

Know-how and competence for your staff

Your benefit

- Trained personnel for handling NETZSCH pumps
- Avoid mistakes with installation and commissioning
- Save costs by preventive maintenance and professional repairs
- Save time when analysing damage and restarting pumps
- Optimise your stock of NETZSCH Genuine Spare Parts

For more information, visit

www.netzsch.com

or contact your local business partner.

NETZSCH customers are entitled to the best service -We see to that!

pumps.

From planning via process monitoring

Consulting, service and quality are our strengths. When buying the pump you have decided on a quality product by NETZSCH with good reason.

In order to maintain the capacity and quality of your pump, we will support you in all matters, also after the delivery of the pump.

Skilled sales and service staff located near your site are at your disposal around the clock.

Process reliability

NETZSCH service together with quality and genuine parts ensure reliable operation of the pump in your plant. The experience from more than 500,000 pumps installed is the basis for this.

Availability

Five production sites guarantee immediate supply of parts in all regions of the world.



To us, NETZSCH service is of equal importance as the quality of our

Mounting, installation, after sales service – simply ask our service team!

Around the clock on 7 days a week through our

Service-Hotline +49 8638 63 63 63

In your area well-trained service partners are available for guick and economic service of the pumps at your premises. You will find your personal service partner in our homepage

www.netzsch.com

or by our service team.

Quality

Strict quality standards, tests and the certification according to DIN EN ISO 9001 guarantee all parts are of a consistent quality to the highest degree.

Registered Trademarks TM and ®

- The heart of your process
- NETZSCH, NEMO
- NEMO PUMPEN
- NEMO CERATEC
- iFD-Stator, NEMOLAST
- SBBPF, EPBPF, SM, NE, NM
- TORNADO, M-Ovas, aBP-Module
- M.Champ, C.Pro, B.Max
- pMT-Pilot , N-Ipos, N-Elor



www.netzsch.com

NETZSCH Mohnopumpen GmbH Geretsrieder Straße 1 84478 Waldkraiburg Deutschland / Germany Phone: +49 8638 63-0 Fax: +49 8638 67981

E-mail: info.nmp@netzsch.com www.netzsch.com